Influenza, RSV and Other Respiratory Viruses Surveillance Report Week 46 2023 (13th - 19th November 2023)











This report presents data on the epidemiology of influenza, respiratory syncytial virus (RSV) and other respiratory viruses (ORVs). For further information on the epidemiology of COVID-19, please refer to COVID-19 surveillance reports.

Summary Week 46 2023

Influenza activity was stable during week 46 2023 and remains at low levels in Ireland. Sporadic detections of influenza A(H1)pdm09, A(H3) and influenza B have been reported this season to date. Respiratory syncytial virus (RSV) circulation remains at high levels and RSV hospitalised cases continue to increase with the highest rates in those aged less than one year old, followed by the 1-4 year age group. Rhino/enteroviruses have been circulating at high levels in recent weeks.

- <u>Influenza-like illness (ILI):</u> The sentinel GP ILI consultation rate was 6.9 per 100,000 population during week 46 2023, a slight increase compared to the updated rate of 5.2/100,000 in week 45. ILI consultation rates have been below the Irish baseline threshold (18.1/100,000 population) for the season to date (weeks 40-46 2023). Sentinel GP ILI age specific rates were below age specific baseline thresholds in all age groups during week 46 2023.
- National Virus Reference Laboratory (NVRL): During week 46 2023, of 76 sentinel GP acute respiratory infection (ARI) specimens tested and reported by the NVRL, one (1.3%) was positive for influenza (A(H3)), four (5.3%) for SARS-CoV-2, 16 (21.1%) for RSV and 15 (19.7%) for rhino/enterovirus.
- Of 115 non-sentinel respiratory specimens tested and reported by the NVRL during week 46 2023, five (4.3%) were positive for influenza and 13 (11.3%) were positive for RSV. Rhino/enterovirus positivity remained high at 16.5% (19/115) during week 46, compared to 13.6% (19/140) during week 45.
- Of the 49 specimens (including both sentinel GP ARI and non-sentinel respiratory specimens) testing positive for influenza and reported by the NVRL during the 2023/24 season, seven (14.2%) were coinfected with other viruses.
- <u>GP Out of hours (OOHs):</u> Cough calls comprised 23.6% (3077/13,036) of all reported GP OOHs calls during week 46 2023, which is above the baseline threshold of 10.8%. Over half (56.7% 1,746/3077) of cough calls were in those aged 0-4 years. The number of flu calls was 143/13,036 (1.1%) in week 46, which is below the baseline threshold level (2.3%).
- <u>Influenza notifications:</u> 64 laboratory confirmed influenza cases were notified during week 46 2023: four A(H3), one A(H1)pdm09, 42 A(not subtyped) and 17 influenza B. This compares to 66 cases notified during week 45. Notifications in those aged 0-4 years continue to increase, accounting for 23.4% (15/64) of all influenza notifications in week 46.
- RSV notifications: 617 RSV cases were notified during week 46 2023, an increase compared to 454 cases notified during week 45 2023. Age specific rates were highest in those aged less than one year.
- <u>Hospitalisations:</u> Notified laboratory confirmed influenza hospital inpatients remained stable with 17 cases notified in week 46 2023, compared to 18 in week 45. Eight of the hospitalised cases were associated with influenza A (not subtyped), one influenza A(H3) and eight influenza B. There were 284 laboratory confirmed RSV hospital inpatients notified in week 46 2023, compared to 240 notified in week 45. 49.3% (140/284) of RSV hospitalisations were in those aged under 1 year of age.
- <u>Intensive care admissions:</u> No laboratory confirmed influenza cases were admitted to intensive care units and notified to HPSC during week 46 2023. One influenza (influenza A unsubtyped) ICU case has been notified for the season to date (weeks 40 46 2023).
- Mortality: No deaths in notified influenza cases were reported to HPSC during week 46 2023 or for the season to date. No excess all-cause mortality has been reported since week 2 2023.
- Outbreaks: During week 46 2023, three RSV outbreaks (one in a childcare facility, one in a nursing home and one in a hospital) were notified to HPSC.
- <u>International</u>: In the European region during week 45 2023, influenza activity remained at low levels, RSV and SARS-CoV-2 activity are at elevated levels. Rates of ILI and/or ARI were elevated above baseline levels in 8 of 31 countries of the WHO European Region.

Influenza Surveillance Report Page 1 of 20 17/11/2023

1. Consultations for Influenza Like Illness - GP sentinel surveillance system

- During week 46 2023, 40 sentinel GP influenza-like illness (ILI) consultations were reported from the Irish sentinel GP network, corresponding to an ILI consultation rate of 6.9 per 100,000 population, a slight increase compared to an updated rate of 5.2 per 100,000 population during week 45 2023 (Figure 1).
- The sentinel GP ILI consultation rates have been below the Irish sentinel GP ILI baseline threshold (18.1/100,000 population) this season to date.
- Age specific ILI consultation rates were below age specific baseline thresholds in all age groups during week 46 and the 2023/2024 season to date (weeks 40-46 2023) (Figure 2, Table 1).
- The Irish sentinel baseline ILI threshold for the 2023/2024 influenza season is 18.1 per 100,000 population. ILI rates above this baseline threshold combined with sentinel GP influenza positivity >10% indicate the likelihood that influenza is circulating in the community. The Moving Epidemic Method (MEM) is used to calculate thresholds for GP ILI consultations in a standardised approach across Europe. The baseline ILI threshold (18.1/100,000 population), low (57.5/100,000 population), medium (86.5/100,000 population) and high (103.6/100,000 population) intensity ILI thresholds are shown in Figure 1.

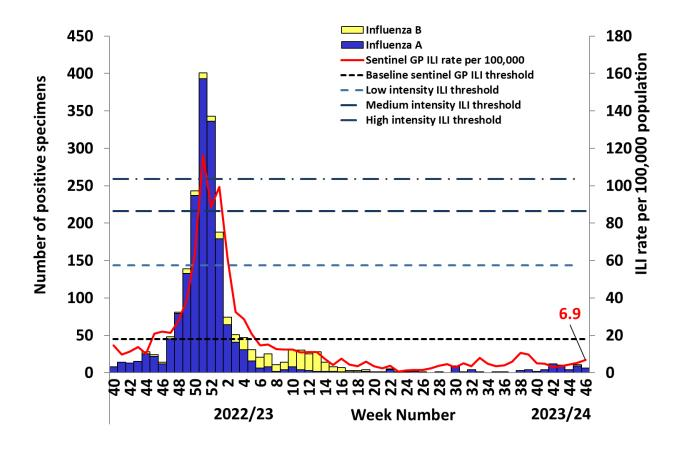


Figure 1: Sentinel GP **Influenza-like illness (ILI)** consultation rates per 100,000 population, baseline, low, medium and high intensity ILI thresholds and number of positive influenza A and B specimens tested by the NVRL, by influenza week and season. *Source: ICGP and NVRL*

Influenza Surveillance Report Page 2 of 20 17/11/2023

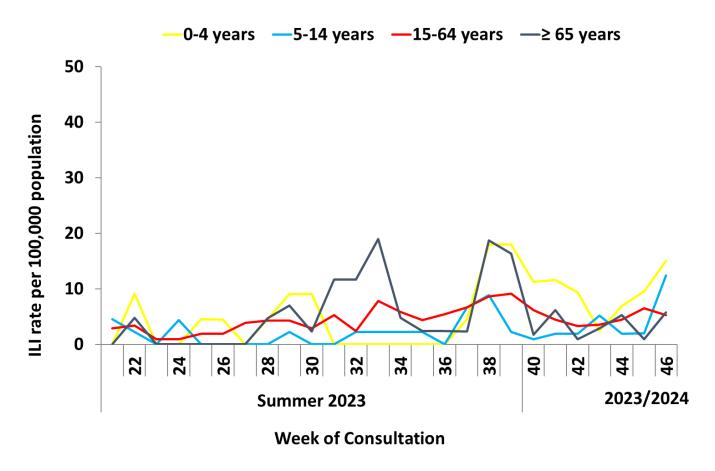


Figure 2: Age specific sentinel GP **ILI consultation** rate per 100,000 population by week (weeks 21-46 2023). *Source: ICGP.*

Table 1: Age specific sentinel GP **ILI consultation** rate per 100,000 population by week (weeks 40-46 2023), colour coded by sentinel GP ILI age specific Moving Epidemic Method (MEM) threshold levels. *Source: ICGP.*

MEM Threshold Levels	Belo	w Baselii	ne	Low	M	oderate	Hig	gh	Extraordinary
					2023/20	024			İ
Age group (ye	ears)	40	41	42	43	44	45	46	
All Ages		5.0	4.8	3.1	3.6	4.4	5.2	6.9	
<15 yrs		3.7	4.4	3.8	4.1	3.1	3.9	12.2	
15-64 yrs		6.1	4.5	3.3	3.5	4.5	6.5	5.3	
≥65 yrs		1.7	6.1	0.9	2.8	5.3	0.9	5.7	
Reporting practices (N=9	94)	88	86	85	78	86	82	62	

2. Influenza and Other Respiratory Virus Detections - NVRL

The data reported in this section for the 2023/2024 influenza season refers to sentinel GP ARI and non-sentinel respiratory specimens routinely tested for influenza, respiratory syncytial virus (RSV), adenovirus, parainfluenza virus types 1-4 (PIV-1-4), human metapneumovirus (hMPV) and rhino/enteroviruses by the National Virus Reference Laboratory (NVRL) (Tables 2 & 3, Figure 3a, 3b, 4).

- A lag time with testing and reporting is noted for the most recent surveillance week.
- During week 46 2023 of 76 sentinel GP ARI specimens tested and reported by the NVRL, one (1.3%) was positive for influenza (one influenza A(H3)), four (5.3%) for SARS-CoV-2, 16 (21.1%) for RSV and 15 (19.7%) for rhino/enterovirus.
- In comparison during week 45 2023, of 151 sentinel GP ARI specimens tested and reported by the NVRL, seven (4.6%) were positive for influenza (four influenza A(H3), two influenza A(H1)pdm09 and one influenza B), 10 (6.6%) for SARS-CoV-2, 18 (11.9%) for RSV and 37 (24.5%) for rhino/enterovirus.
- During week 46 2023, of 115 non-sentinel respiratory specimens tested and reported by the NVRL, five (4.3%) were positive for influenza, 13 (11.3%) for RSV and 19 (16.5%) for rhino/enterovirus.
- During week 45 2023, of 140 non-sentinel respiratory specimens tested, four (2.9%) were positive for influenza, 11 (7.9 %) for RSV, and 19 (13.6%) for rhino/enterovirus (Figure 3b).
- Other respiratory viruses (ORVs) are being detected at lower levels (Figure 3a and 3b).
- Of 49 sentinel GP ARI specimens and non-sentinel specimens positive for influenza and reported by the NVRL during the 2023/24 season, seven (14.2%) were coinfected with other viruses, two (4.1%) with rhino/enteroviruses, one (2%) with RSV, three (6.1%) with SARS-CoV-2 and one with Coronavirus NL63(2%)

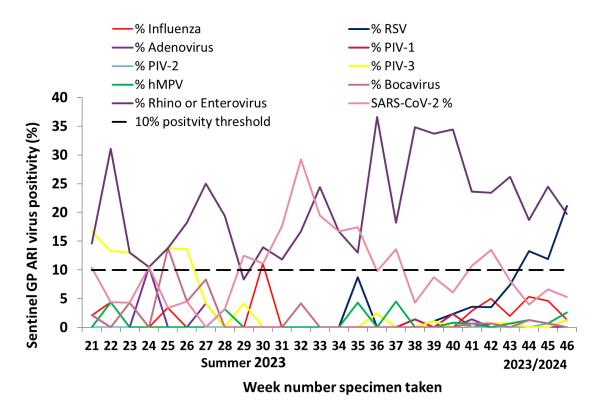


Figure 3a: Percentage positive results for **sentinel GP ARI** specimens tested by the NVRL for influenza, SARS-CoV-2, RSV and other respiratory viruses by week specimen was taken, weeks 21-46 2023. *Source: NVRL*

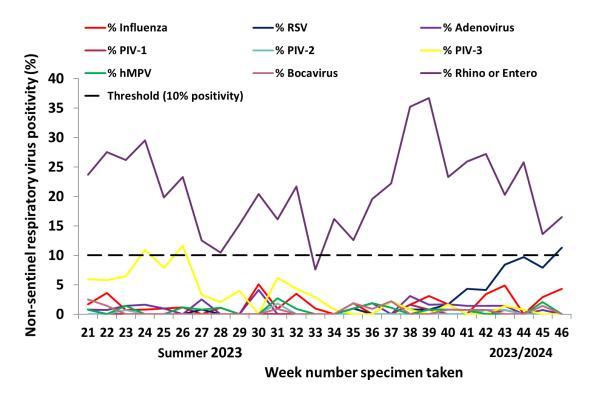


Figure 3b: Percentage positive results for **non-sentinel respiratory** specimens tested by the NVRL for influenza, RSV and other respiratory viruses by week specimen was taken, weeks 21-46 2023. *Source: NVRL*

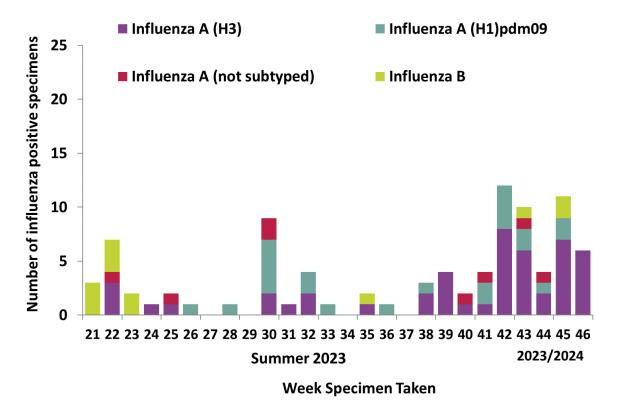


Figure 4: Number of positive **influenza** specimens (from sentinel GP ARI and non-sentinel respiratory sources) tested by the NVRL by influenza type/subtype and by week specimen was taken, weeks 21-46 2023. *Source: NVRL*

Table 2: Number of sentinel GP ARI and non-sentinel respiratory specimens tested by the NVRL and positive **influenza** results, overall and by influenza type and subtype, for weeks 45 and 46 2023 and the 2023/2024 Season. *Source: NVRL*

			Number	% Influenza positive		Influ	uenza A		Influenza B			
Surveillance period	Specimen type	Total tested	influenza positive		A(H1)pdm09	А(Н3)	A (not subtyped)	Total influenza A	B (unspecified)	B Victoria lineage	B Yamagata Iineage	Total influenza B
	Sentinel GP ARI	76	1	1.3	0	1	0	1	0	0	0	0
Week 46 2023	Non-sentinel respiratory	115	5	4.3	0	5	0	5	0	0	0	0
	Total	191	6	3.1	0	6	0	6	0	0	0	0
	Sentinel GP ARI	151	7	4.6	2	4	0	6	1	0	0	1
Week 45 2023	Non-sentinel respiratory	140	4	2.9	0	3	0	3	1	0	0	1
	Total	291	11	3.8	2	7	0	9	2	0	0	2
	Sentinel GP ARI	863	26	3.0	9	13	3	25	1	0	0	1
2023/2024	Non-sentinel respiratory	928	23	2.5	2	18	1	21	2	0	0	2
	Total	1791	49	2.7	11	31	4	46	3	0	0	3

Table 3: Number of sentinel GP ARI and non-sentinel respiratory specimens tested by the NVRL and positive **RSV** results, overall and by RSV type, for weeks 45 and 46 2023 and the 2023/2024 Season. *Source:* NVRL

Surveillance period	Specimen type	Total tested	Number RSV positive	% RSV positive	RSV A	RSV B	RSV (unspecified)
	Sentinel GP ARI	76	16	21.1	12	4	0
Week 46 2023	Non-sentinel	115	13	11.3	11	2	0
	Total	191	29	15.2	23	6	0
	Sentinel GP ARI	151	18	11.9	13	5	0
Week 45 2023	Non-sentinel	140	11	7.9	6	5	0
	Total	291	29	10.0	19	10	0
	Sentinel GP ILI/ARI	863	68	7.9	46	22	0
2023/2024	Non-sentinel	928	62	6.7	46	16	0
	Total	1791	130	7.3	92	38	0

Table 4: Number and percentage positive sentinel GP ARI specimens by respiratory virus, weeks 45 and 46 2023, and the 2023/2024 season. Source: NVRL

Virus	Week 46 20)23 (N=76)	Week 45 20	23 (N=151)	2023/202	4 (N=863)
Viius	Total positive	% positive	Total positive	% positive	Total positive	% positive
SARS-CoV-2	4	5.3	10	6.6	71	10.1
Influenza virus	1	1.3	7	4.6	26	1.6
Respiratory Syncytial Virus (RSV)	16	21.1	18	11.9	3	0.4
Rhino/enterovirus	15	19.7	37	24.5	156	22.5
Adenovirus	0	0.0	0	0.0	4	0.6
Bocavirus	0	0.0	1	0.7	10	1.4
Human metapneumovirus (hMPV)	2	2.6	1	0.7	6	0.9
Parainfluenza virus type 1 (PIV-1)	1	1.3	0	0.0	1	0.1
Parainfluenza virus type 2 (PIV-2)	0	0.0	1	0.7	0	0.0
Parainfluenza virus type 3 (PIV-3)	1	1.3	0	0.0	30	4.3
Parainfluenza virus type 4 (PIV-4)	0	0.0	8	5.3	35	5.1

Table 5: Number and percentage positive non-sentinel respiratory specimens, by **respiratory virus**, weeks 45 and 46 2023, and the 2023/2024 season. *Source: NVRL*

Virus	Week 46 20	023 (N=115)	Week 45 20)23 (N=140)	2023/202	4 (N=928)
Virus	Total positive	% positive	Total positive	% positive	Total positive	% positive
Influenza virus	5	4.3	4	2.9	23	2.5
Respiratory Syncytial Virus (RSV)	13	11.3	11	7.9	62	6.7
Rhino/enterovirus	19	16.5	19	13.6	203	21.9
Adenovirus	0	0.0	1	0.7	9	1.0
Bocavirus	0	0.0	2	1.4	5	0.5
Human metapneumovirus (hMPV)	0	0.0	3	2.1	5	0.5
Parainfluenza virus type 1 (PIV-1)	0	0.0	0	0.0	1	0.5
Parainfluenza virus type 2 (PIV-2)	0	0.0	0	0.0	2	0.2
Parainfluenza virus type 3 (PIV-3)	0	0.0	0	0.0	5	0.5
Parainfluenza virus type 4 (PIV-4)	3	2.6	0	0.0	18	1.9

3. GP Out-Of-Hours services surveillance

National data on calls to GP Out-of-Hours services in Ireland are collated by HPSC. Five out of 14 Out-of-Hours GP services currently participate in this programme. Records of calls with clinical symptoms self-reported as 'flu' or 'cough' are included in the analysis. This information may act as an early indicator of circulation of influenza viruses, SARS-CoV-2, or other respiratory viruses.

- Five GP OOH services provided data for week 46 2023.
- Out of a total of 13,036 calls made to the participating GP OOHs in week 46:
 - 3077 (23.6%) were for self-reported 'cough', which is above the baseline threshold of 10.8% for cough calls. Coughs as a percentage of all calls decreased compared to the percentage of cough calls (40.1%) in week 45 (Figures 5 and 6).
 - o 143 (1.1%) were for self-reported 'flu', which is below the baseline threshold of 2.3% for 'flu' calls (Figures 7 and 8).
- 56.7% (1746/3077) of all cough calls were from those aged four years and under.

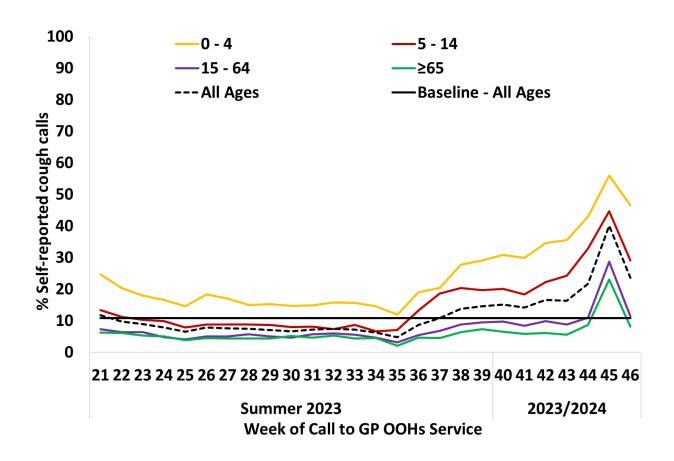


Figure 5: Percentage of self-reported **COUGH** calls for all ages and by age group as a proportion of total calls to GP Out-of-Hours services by week of call, summer 2023 and the 2023/2024 season. The baseline % cough calls for all ages calculated using the MEM method on historic data is shown. *Source: GP Out-Of-Hours services in Ireland (collated by HSE & ICGP)*.

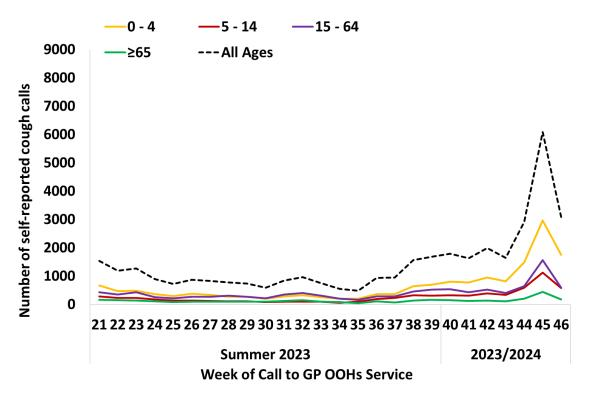


Figure 6: Number of self-reported **COUGH** calls for all ages and by age group to GP Out-of-Hours services by week of call, Summer 2023 and 2023/2024. *Source: GP Out-Of-Hours services in Ireland (collated by HSE & ICGP).*

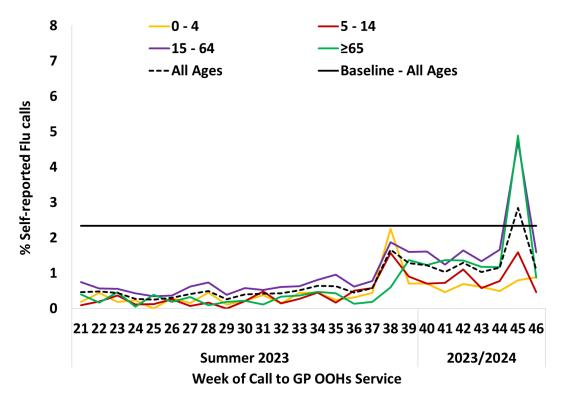


Figure 7: Percentage of self-reported **FLU** calls for all ages and by age group as a proportion of total calls to GP Out-of-Hours services by week of call, Summer 2023 and 2023/2024. The baseline % flu calls for all ages calculated using the MEM method on historic data is shown. *Source: GP Out-Of-Hours services in Ireland (collated by HSE & ICGP)*

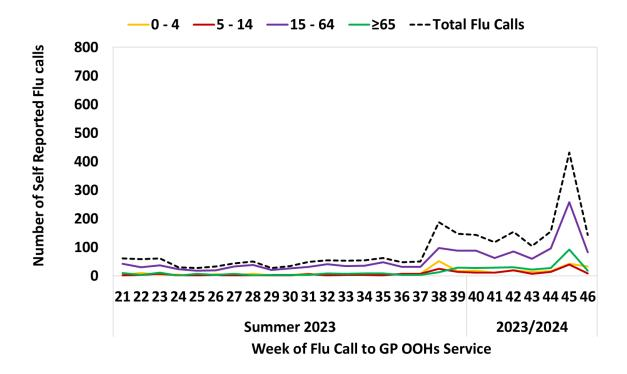


Figure 8: Number of self-reported **FLU** calls for all ages and by age group to GP Out-of-Hours services by week of call, Summer 2023 and 2023/2024. *Source: GP Out-Of-Hours services in Ireland (collated by HSE & ICGP)*.

4. Influenza & RSV notifications

Influenza and RSV case notifications are reported on Ireland's Computerised Infectious Disease Reporting System (CIDR), including all laboratory-confirmed influenza/RSV specimens reported from all laboratories testing for influenza/RSV.

Influenza and RSV notifications are reported in the Weekly Infectious Disease Report for Ireland.

- 64 laboratory confirmed influenza cases were notified during week 46 2023 (Table 6): four influenza A (H3), one A(H1)pdm09, 42 influenza A (not subtyped) and 17 influenza B. This compares to 66 cases notified during week 45 2023 (Figure 9).
- Age specific rates of notified laboratory confirmed influenza cases were low in all age groups during week 46 2023. However there has been a week on week increase in the notification rate in those aged 0 to 4 years since week 41.
- Laboratory confirmed influenza notified cases by HSE Health Region, are reported in Table 6.
- 617 RSV cases were notified during week 46 2023, an increase compared to 454 cases notified during week 45 2023 (Figure 11).
- Age specific notification rates for RSV were highest in those aged less than one year (Figure 12), at 451/100,000 population, followed by the 1–4-year age group at 93/100,000. Notifications in those aged less than one year accounted for 42% (261/617) of all RSV notifications in week 46.

Table 6: Number of laboratory confirmed **influenza** notifications by HSE Health Region for week 46 2023 and the 2023/2024 season to date. *Source: CIDR*

HSE Health Region	Week 46 2023	2023/2024 season (Week 40- 46 2023)		
Dublin and North East	21	78		
Dublin and Midlands	6	48		
Dublin and South East	14	39		
South West	10	52		
Mid West	2	12		
North and North West	11	55		
Total	64	284		

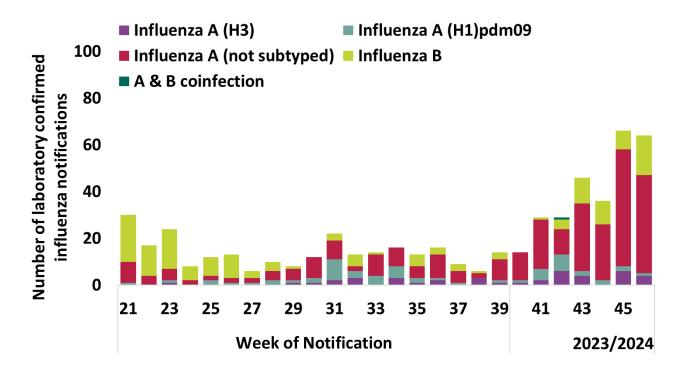


Figure 9: Number of laboratory confirmed **influenza** notifications by influenza type/subtype and week, summer 2023 and 2023/2024 season. *Source: Ireland's Computerised Infectious Disease Reporting System*

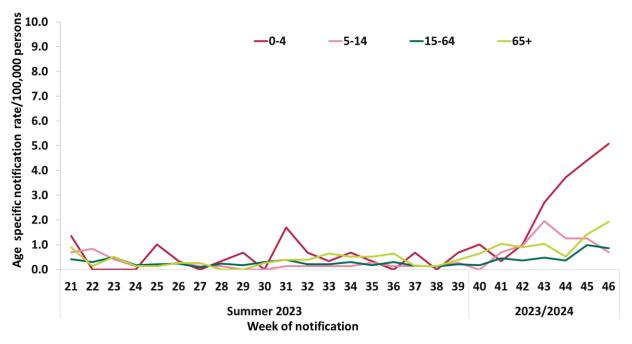


Figure 10: Age specific rates per 100,000 population of laboratory confirmed **influenza** notifications to HPSC by week of notification and season, Summer 2023 and 2023/2024. *Source: Ireland's Computerised Infectious Disease Reporting System.*

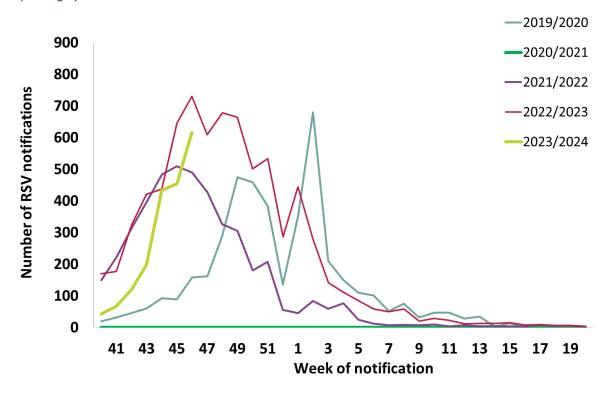


Figure 11: Number of laboratory confirmed **RSV** notifications to HPSC by week of notification*, 2019/2020 to 2023/2024 seasons. *Source: Ireland's Computerised Infectious Disease Reporting System.*

^{*}Please note that due to a reporting delay, approximately 10% of RSV cases notified in week 44 were diagnosed between weeks 40 and 43

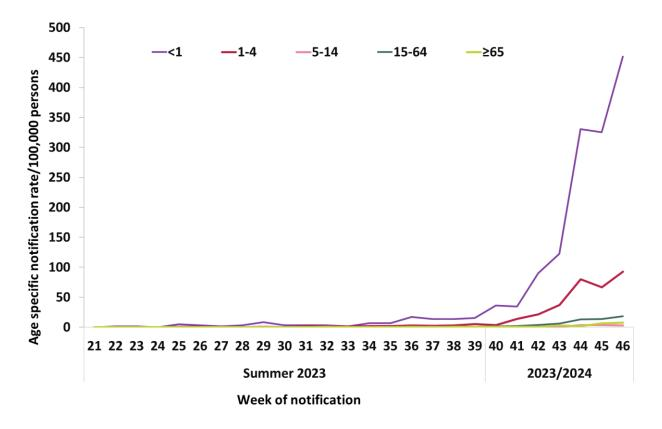


Figure 12: Age specific rates per 100,000 population for laboratory confirmed **RSV** notifications to HPSC by week of notification-weeks 21-46, 2023. *Source: Ireland's Computerised Infectious Disease Reporting System.*

5. Hospitalisations

- During week 46 2023, the number of notified laboratory confirmed influenza hospital inpatients remained stable with 17 cases notified compared to 18 in week 45. Eight of the hospitalised cases were influenza A (not subtyped), one was influenza A(H3) and eight were influenza B (Figure 13).
- During week 46 2023, 284 laboratory confirmed RSV hospital inpatients were notified, compared to 240 cases in week 45 2023 (Figure 15). Of the hospitalised RSV cases, 49.3% (140/284) were aged less than one year.
- The age specific RSV hospitalisation rate was highest in those aged less than one year (242/100,000 population) and those aged 1-4 years (40/100,000 population).
- In those aged less than one year, 53.6% (140/261) of RSV cases were in hospital in-patients and 43.3% (113/261) were in ED patients for week 46.
- The number of laboratory confirmed influenza and RSV notifications by patient type and week for the 2023/2024 season are reported in Tables 7 and 8.

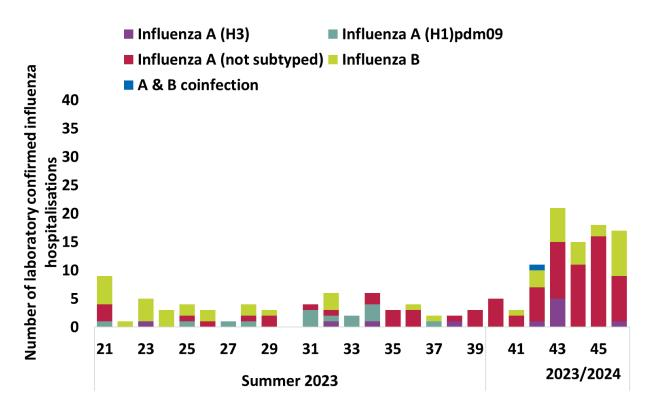


Figure 13: Number of notified laboratory-confirmed **influenza** hospital inpatients by influenza type/subtype by week, summer 2023 and 2023/2024 season. *Source: Ireland's Computerised Infectious Disease Reporting System.*

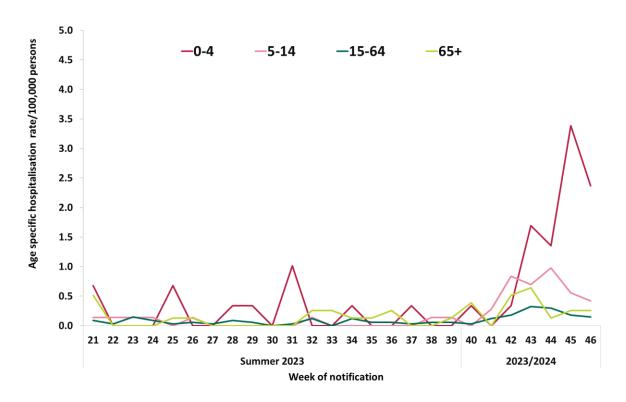


Figure 14: Age specific rates per 100,000 population for laboratory confirmed **influenza** cases reported as **hospital inpatients** by week of notification and season, Summer 2023 and 2023/2024. *Source: Ireland's Computerised Infectious Disease Reporting System.*

Table 7: Number of notified laboratory-confirmed **influenza** cases by patient type and week of notification 2023/2024 season (week 40 2023 onwards). *Source: Ireland's Computerised infectious Disease Reporting System*

				Patient Type				
	GP Patient	ED patient	Hospital Inpatient	Hospital Day Patient	Hospital Outpatient	Other	Unknown	Total
Week 46	8	28	17	0	5	1	5	64
Week 45	4	26	18	0	7	4	7	66
Week 44	0	15	15	1	1	1	3	36
Week 43	7	17	20	0	0	0	2	46
Week 42	6	8	11	0	1	0	3	29
Week 41	3	14	4	0	3	0	5	29
Week 40	0	6	5	0	3	0	0	14
Total	28	114	90	1	20	6	25	284

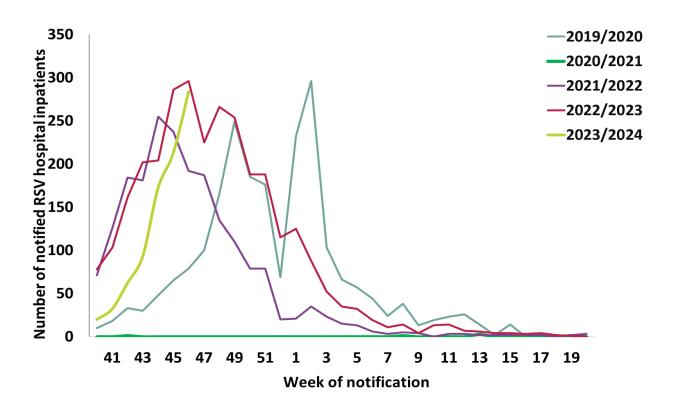


Figure 15: Number of notified **RSV** hospital inpatients, by week of notification and season, for the 2019/2020 to 2023/2024 seasons. *Source: Ireland's Computerised Infectious Disease Reporting System.*

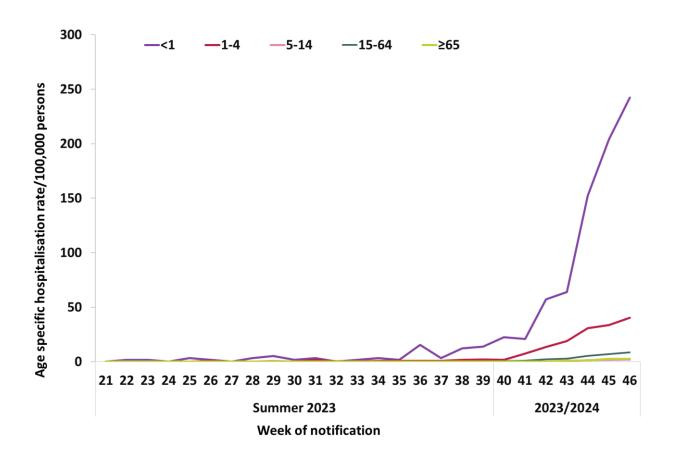


Figure 16: Age specific notification rates per 100,000 population for laboratory confirmed **RSV** hospital inpatients by week of notification and season, Summer 2023 and 2023/2024. *Source: Ireland's Computerised Infectious Disease Reporting System*

Table 8: Number of notified laboratory confirmed **RSV** cases by patient type and week of notification, 2023/2024 season (week 40 2023 onwards). *Source: Ireland's Computerised infectious Disease Reporting System*

				Patient T	уре			
	GP Patient	ED patient	Hospital Inpatient	Hospital Day Patient	Hospital Outpatient	Other	Unknown	Total
Week 46	6	271	284	6	10	1	39	617
Week 45	6	170	240	6	6	2	24	454
Week 44	7	215	182	4	12	4	9	433
Week 43	1	72	92	0	8	2	22	197
Week 42	2	31	64	0	9	6	8	120
Week 41	1	23	33	1	1	1	7	67
Week 40	0	16	20	1	2	3	1	43
Total	23	798	915	18	48	19	110	1931

6. Intensive Care Surveillance

The Intensive Care Society of Ireland (ICSI) and the HSE Critical Care Programme conducts enhanced surveillance (established during the 2009 pandemic), on all intensive care patients with laboratory confirmed influenza. HPSC processes and reports on this information on behalf of the regional Directors of Public Health/Medical Officers of Health.

- No laboratory confirmed influenza case was admitted to intensive care and notified to HPSC during week 46 2023.
- Only one ICU case has been notified for the season to date (Week 40-Week 46).

7. Mortality Surveillance

Influenza deaths include all deaths in notified influenza cases. HPSC receives daily mortality data from the General Register Office (GRO) on all deaths from all causes registered in Ireland. These data have been used to monitor excess all-cause and influenza and pneumonia mortality as part of the influenza surveillance system and the European Mortality Monitoring Project. Excess mortality analyses are corrected for reporting delays with the standardised EuroMOMO algorithm. Due to delays in death registrations in Ireland, excess mortality data included in this report are reported with a one-week lag time. These data are provisional due to the time delay in deaths' registration in Ireland. http://www.euromomo.eu/

- There were no deaths in notified influenza cases reported to HPSC during week 46 2023 or for the season to date.
- There was no excess mortality reported for week 45 2023.

8. Outbreak Surveillance

In this surveillance report, ARI outbreaks refer to outbreaks of acute respiratory infection caused by pathogens other than influenza, SARS-CoV-2 or RSV. COVID-19 outbreaks are not included in this report; surveillance data on COVID-19 outbreaks are detailed on the HPSC website. https://www.hpsc.ie/a-z/respiratory/coronavirus/novelcoronavirus/casesinireland/

- During week 46 2023, three RSV outbreaks (one in a childcare facility, one in a nursing home and one in a hospital) were reported to HPSC (Tables 9 & 10).
- There have been 15 outbreaks reported to date this season, including three influenza outbreaks, six RSV outbreaks and six acute respiratory infection (ARI) outbreaks.

Table 9: Summary of influenza, RSV and ARI (influenza/RSV/SARS-CoV-2 negative) outbreaks by HSE Area during week 46 2023 and the 2023/2024 season (weeks 40-46 2023) *Source: CIDR*

HSE Health Region	Influenza		RS	SV.	А	RI	Total		
	Week 46	2023/2024	Week 46	2023/2024	Week 46	2023/2024	Week 46	2023/2024	
Dublin and North East	0	2	1	1	0	2	1	5	
Dublin and Midlands	0	0	1	3	0	0	1	3	
Dubin and South East	0	1	1	1	0	3	1	5	
South West	0	0	0	0	0	0	0	0	
Mid West	0	0	0	0	0	0	0	0	
North and Nort West	0	0	0	1	0	1	0	2	
Unknown	0	0	0	0	0	0	0	0	
Total	0	3	3	6	0	6	3	15	

Table 10: Summary of influenza, RSV and ARI (influenza/RSV/SARS-CoV-2 negative) outbreaks by outbreak setting during week 46 2023 and the 2023/2024 season (weeks 40-46 2023). *Source: CIDR*

Setting	Influ	ienza	R	SV	Al	રા	Total	
	Week 46	2023/2024						
Community hospital/Long-stay unit	0	0	0	0	0	1	0	1
Nursing Home	0	1	1	2	0	3	1	6
Hospital	0	1	1	1	0	0	1	2
Residential Institution	0	1	0	1	0	1	0	3
Childcare facility	0	0	1	2	0	0	1	2
Family Outbreaks	0	0	0	0	0	0	0	0
Other settings	0	0	0	0	0	1	0	1
Total	0	3	3	6	0	6	3	15

9. International Summary

According to <u>European Respiratory Virus Surveillance Summary</u>, during week 45 2023 (including data up to 12/11/2023), for all sentinel primary care specimens; influenza activity remained below the 10% epidemic threshold and remained stable at around 2% compared to the previous week. SARS-CoV-2 remained stable at 12% compared to the previous week and RSV remained low at 5%. Of 35 reporting countries or areas reporting influenza intensity, three reported medium (Denmark, Malta and Slovakia) intensity, seven reported low intensity and the remainder reported baseline intensity. Two countries reported an increasing trend of RSV positivity including Portugal (14%) and Denmark (8%). The Netherlands, Luxembourg, Serbia, Spain and Germany observed stable trends in RSV positivity. There was an increase in RSV hospital admissions over the past week, mainly among those aged 0-4 years.

Seasonal influenza and RSV detections in non-sentinel data were low compared to the same time last year, although RSV detections have been increasing steadily for the past number of weeks. Early signs of an increase in RSV activity have also been reported in parts of the European region and the United States of America.

As of 29th October 2023, WHO has reported that globally influenza detections remained low. In Eastern and Western Asia and the temperate zones of the Northern Hemisphere influenza activity has increased in the recent weeks.

Europe – ECDC http://ecdc.europa.eu/

UK Health Security Agency https://www.gov.uk/government/collections/weekly-national-flu-reports

United States CDC http://www.cdc.gov/flu/weekly/fluactivitysurv.htm
Public Health Agency of Canada http://www.phac-aspc.gc.ca/fluwatch/index-eng.php

- Influenza case definition in Ireland https://www.hpsc.ie/a-z/respiratory/influenza/casedefinitions/
- COVID-19 case definition in Ireland https://www.hpsc.ie/a-z/respiratory/coronavirus/novelcoronavirus/casedefinitions/
- Avian influenza overview May August 2020 https://www.ecdc.europa.eu/en/publications-data/avian-influenza-overview-may-august-2020
- Avian influenza: EU on alert for new outbreaks https://www.ecdc.europa.eu/en/news-events/avian-influenza-eu-alert-new-outbreaks
- Information on COVID-19 in Ireland is available on the HPSC website https://www.hpsc.ie/a-z/respiratory/coronavirus/novelcoronavirus/
- The WHO categorised COVID-19 as a pandemic on 11 March 2020. For more information about the situation in the WHO European Region visit:
 - WHO website: https://www.who.int/emergencies/diseases/novel-coronavirus-2019
 - o ECDC website: https://www.ecdc.europa.eu/en/novel-coronavirus-china

11. WHO recommendations on the composition of influenza virus vaccines

The WHO vaccine strain selection committee recommends that quadrivalent egg-based vaccines for use in the 2023/2024 northern hemisphere influenza season contain the following:

- an A/Victoria/4897/2022 (H1N1)pdm09-like virus;
- an A/Darwin/9/2021 (H3N2)-like virus; and
- a B/Austria/1359417/2021 (B/Victoria lineage)-like virus; and
- a B/Phuket/3073/2013 (B/Yamagata lineage)-like virus.

https://www.who.int/news/item/24-02-2023-recommendations-announced-for-influenza-vaccine-composition-for-the-2023-2024-northern-hemisphere-influenza-season

Further information on influenza in Ireland is available at www.hpsc.ie

Acknowledgements

This report was prepared by the HPSC influenza epidemiology team: Adele McKenna, Nancy Somi, Eva Kelly, Karen O'Reilly, Amy Griffin, Pamella Lima, Maureen O'Leary, Lisa Domegan and Joan O'Donnell. HPSC wishes to thank the sentinel GPs, the ICGP, NVRL, Departments of Public Health, ICSI and HSE-Healthlink for providing data for this report.